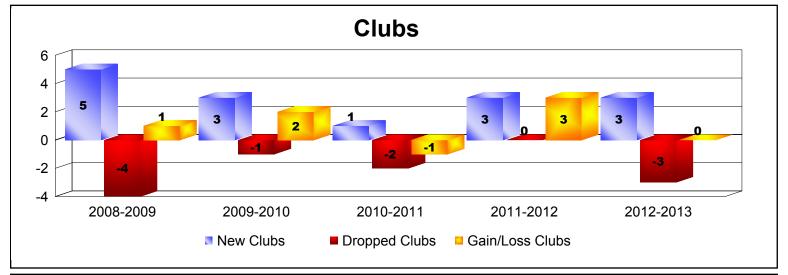
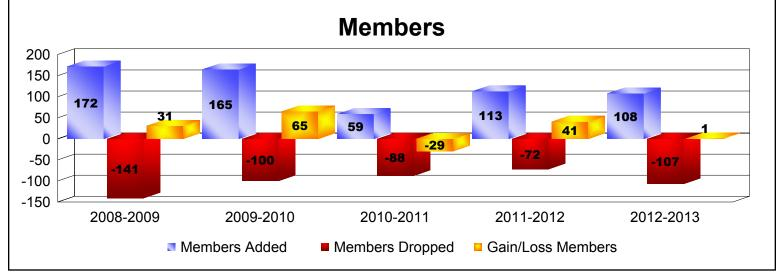
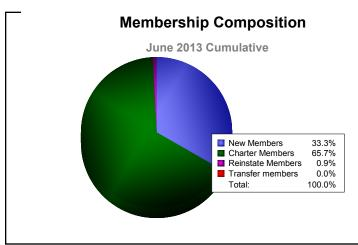
District 415

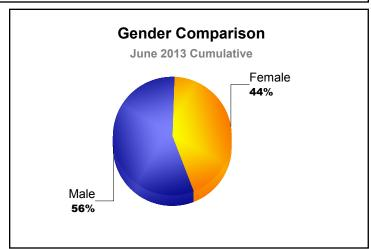
As of June 2013 Cumulative

Year	New Clubs	Dropped Clubs	Gain/ Loss Clubs	New Members	Charter Members	Reinstate Members	Transfer Members	Total Member Added	Total Members Dropped	Gain/ Loss Members
2008-2009	5	-4	1	37	118	17	0	172	-141	31
2009-2010	3	-1	2	46	76	40	3	165	-100	65
2010-2011	1	-2	-1	29	28	2	0	59	-88	-29
2011-2012	3	0	3	42	63	6	2	113	-72	41
2012-2013	3	-3	0	36	71	1	0	108	-107	1
Average	3	-2	1	38	71	13	1	123	-102	22









MBR0065 Page 1 of 1 9/12/2013 11:20:59AM